

Middlesbrough Council Annual Workforce Monitoring Report 2015 / 2016



Middlesbrough Council | Annual Workforce Monitoring Report 2015 / 2016 | Overview

Introduction

The 2015/16 Annual Workforce Monitoring Report is based on data for the period 1st April 2015 to 31st March 2016 and includes information and analysis about the people who are employed by Middlesbrough Council and those who apply to work with the Council. Workforce data is collected, stored and analysed in the Council's payroll system. Our strategic business partner, Kier Business Services, manages this system on our behalf.

The Council promotes equal opportunity in all aspects of employment: disability, gender, race, religion or belief, age, sexual orientation, marital or civil partnership status, pregnancy and maternity; caring responsibilities and gender reassignment. This report provides data to help understand the effectiveness of our policies in promoting equality. By analysing this data we better understand how effective our policies have been and enable us to plan future actions.

Unless otherwise stated the data in this document is based on a figure on the final day of the financial year, 31st March, and 'Council' figures do not include staff employed in Schools. Due to restructures during the year detailed information in this report is provided by outcome area and annual comparison is only available for the Council as a whole.

Contents

Section	Items	page
Overview	Introduction, Jobs	1
Contracts	Contract status, Casual contracts, Hours, Training	2
"Other" workforce	Volunteers, Apprentices, Schools	3
Equal Opportunities Monitoring	Age, Equal Pay, Gender, BVPIs, Disability, Ethnicity, Religion, Sexual orientation, Caring	4,5
Starters and leavers	Recruitment and selection, Starters and leavers, Redundancy, Grievence and dismissal, Turnover	6
Sickness absence	Overview, Causes	7
Outcome Area breakdowns		8, 9, 10

Jobs

On 31 March 2016 there were 3,557* posts in the Council plus 573 casual posts. In Schools there were 1,419 posts plus 303 casual posts.

* This figure Includes 320 staff who TUPE transferred to the Council in 2015/16



31st March				[Casual
2016	Posts	Staff	FTE	posts]
Council	3557	3304	2507	573
Schools	1733	1303	1073	303

Staffing and FTE figures do not include casual posts

Middlesbrough Council | Annual Workforce Monitoring Report 2015 / 2016 | Contracts

Contract status

The percentage of permanent contracts has increased steadily from 58% in 2009 to 76% in 2016. The proportion of casual contracts dipped significantly in 2015.

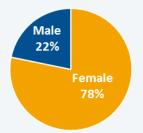


Casual contracts

Casual staff are usually seasonal or are recruited to cover events. For example: Lifeguards, Election staff and Bar staff.

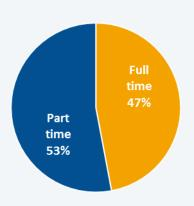
As of 31st March 2016, there were 573 casual contracts in place. This is a reduction of almost 43% from five years earlier. 508 members of staff covered these 573 posts.

- 78% are female
- 49% are Christian
- · 96% are white
- 1.6% declared a disability



Hours

Just under half of all roles in the Council, 47%, are full time. This equates to 1,673 full time posts.



Training

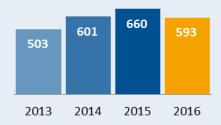
A large number of staff from across the organisation have attended a wide range of training, including:

- Council-wide Health and Safety: 1,160 employees
- Property Services: 320 employees attended a total of over 700 wide-ranging courses
- Adult Social Care: 384 courses have been attended, with the most popular being:
 - Care Act E Learning (133)
 - City & Guild Medication Refresher (60)
- Children's Safeguarding: 360 courses have been attended, with the most popular being:
 - Graded Care Profile (93)
 - Record Keeping and Report Writing (60)

Volunteers

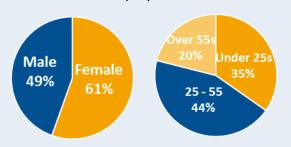
The Council recognises the significant and valuable role that volunteers can play in helping it to fulfil its responsibilities to the local community and in providing opportunities to local residents to improve their job prospects and raise aspirations.

There are 593 registered volunteers – down slightly from the previous two years.



Of the 164 volunteers who completed an Equalities Monitoring form:

- 8% declared a disability
- 84% are white British
- 32% are Christian denomination
- 71% had no caring responsibilities
- The age profile of volunteers is younger than that of employees



Apprentices

An apprenticeship is a paid job with training to achieve a recognised qualification. By combining work and study, apprenticeships provide the opportunity to gain experience, develop new skills and earn whilst learning.

The Council is committed to providing a range of apprenticeship opportunities for young people to support the economic regeneration of the town and to enhance the economic wellbeing and job opportunities for young people. The Council currently offers apprenticeships in:

- Business Administration
- Customer Service
- ICT
- Supported Teaching and Learning in Schools
- Local Environmental Services
- Team Leading Level 2
- Management Level 3

During 2015/16 28 apprentices started work with the Council and 14 entered into a second year apprenticeship. 25 apprentices left the Council.

Over the period August 2015 – June 2016 90% of the apprentices achieved their qualification. 90% of those that left went straight into employment.

Schools



The number of posts in Schools reduced by 40% over the last 5 years. Part of this reduction is due to the transition of some schools to Academy status.

The response rate for equalities data for schools varies by characteristic, however of the known responses:

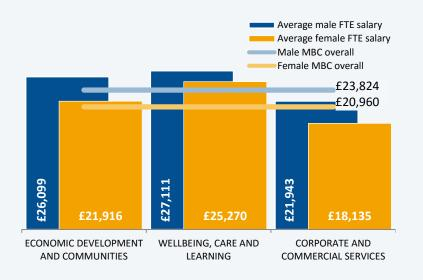
- 87% are female
- 1% declared a disability
- 95% are white British
- 67% are Christian denomination

Middlesbrough Council | Annual Workforce Monitoring Report 2015 / 2016 | Equal opportunities monitoring 1 of 2

Equality information

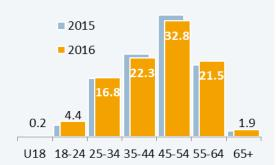
The Council has expanded equality monitoring of staffing to ensure that monitoring of all protected characteristics is included where possible within its processes. It has a stated equality objective to promote increased diversity within its workforce so that it is more reflective of the local community. The recruitment process is fully anonymised.

Equal pay



Age

56.3% of posts were filled by employees aged 45 and over. This is a slight reduction from last year (56.7%)



Gender

Male 29%

Female 71%

71% of the workforce were female. This proportion has been steadily increasing since 2009 (65%).

There is significant variation in the gender balance between the Outcome Areas ranging from 53% female in Improving Public Health to 85% female in Safeguarding and Children's Care.

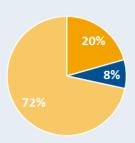
BVPIs

BVPI Description	2011/12	2012/13	2013/14	2014/15	2015/16
Senior Women	46.98%	49.86%	51.82%	51.85%	50.43%
Senior BME employees	0.00%	0.00%	0.60%	0.86%	0.95%
Senior Disabled employees	2.07%	1.47%	2.59%	3.53%	3.93%
Working days lost to sickness absence	8.10	7.85	7.94	9.41	9.12
Employees with a disability	2.55%	2.32%	2.69%	2.27%	2.52%
Ethnic Minority representation	2.80%	2.32%	2.37%	2.30%	2.44%

Middlesbrough Council | Annual Workforce Monitoring Report 2015 / 2016 | Equal opportunities monitoring 2 of 2

Caring responsibility

28% of staff who responded stated that they had a caring responsibility. This is down slightly on the previous year.



- I care for a child or children
- I care for someone other than a child
- No caring responsibility

Declared disability

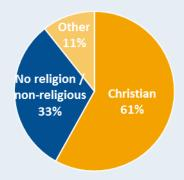
3% of Council employees declared a disability, a very slight increase on the previous year (2.9%).

Organisation and Governance had the highest percentage of employees declaring a disability (5.8%).



Religion or belief

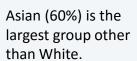
62% of the religious beliefs of Council staff is unknown and as such the data should be treated with caution. The majority of staff who have responded have a Christian faith (61%). 33% stated that they have no religion or a non-religious belief.

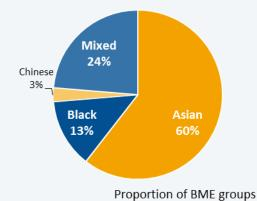


Ethnicity

97.4% White 2.6% BME

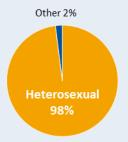
The total percentage of employees declaring a BME background is 2.5%, slightly lower than the previous year.





Sexual orientation

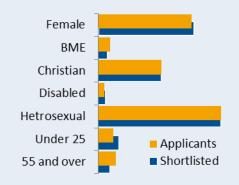
98% of those who responded are heterosexual.



Middlesbrough Council | Annual Workforce Monitoring Report 2015 / 2016 | Starters and leavers

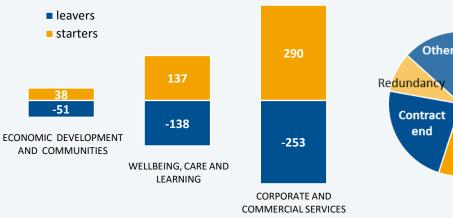
Recruitment and selection

The Council monitors equality data for all applicants. The graph below shows the data for the 4,632 applicants (orange) and 2,988 shortlisted candidates (blue) for permanent and fixed term posts advertised between April 2015 and March 2016.



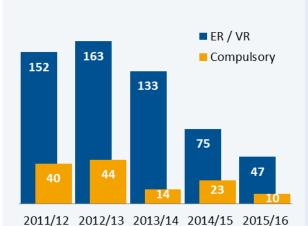
Starters and leavers

There were 465 starters in the Council in 2015/16, a 3% increase on 2014/15. The average age of starters was 37. The number of leavers was 451. The average age of leavers was 41.





Redundancy



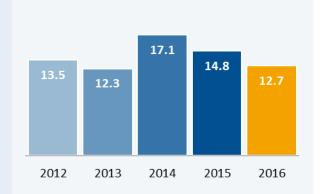
Grievance and dismissal

The Equality Act 2010 requires that the Council publishes disaggregated information on grievances and dismissal, however the low numbers involved mean that individuals may become identifiable.

During 2015/16 centrally held records show that there were 2 grievances: 1 was partially upheld and the other was not upheld. There were 25 disciplinary investigations and/or hearings, 2 of which resulted in dismissal.

Of those involved in investigations for whom information is known: all were White British; one declared a disability; 40% were female; and, ages ranged from 24 to 61.

Turnover



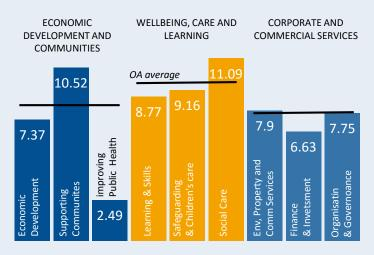
Turnover is the percentage of employees who leave employment with the organisation in a given period.

Overview

The Council has been working to steadily reduce the days lost to sickness. Between 2004 and 2013 the rate reduced from over 15 FTE days to 7.85 FTE days. After an increase in 2014/15, the figure reduced to 9.12 FTE days.



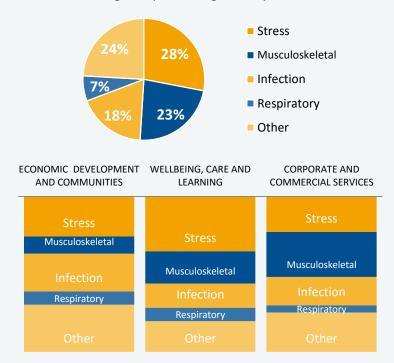
The sickness absence rate varied across the Outcome Areas as follows:



The above figures differ from the BVPI figure because the BVPI definition excludes certain categories of employees such as those working on a temporary contract who have worked for the Council for less than one year.

Causes

'Stress, Depression, Anxiety, Mental Health and Fatigue' continues to account for the highest percentage of days lost to sickness.



The Council supports its employees by:

- Self-referral to a face-to-face counselling service
- Occupational Health Service
- Fast track Physiotherapy / MRI Scans (where GP recommends and there is a long waiting list)
- Internal Contact Officers who assist anyone who feels they may be the subject of bullying, harassment or discrimination
- Publicising external support to which staff can self refer
- "Mindfulness" workshops
- Redundancy support sessions
- · Information on financial advice

- 73.5% Christian
- 3.9% Other religion
- 22.5% No religion

- 66.1% Christian
- 6.6% Other religion
- 27.3% No religion

- 61.9% Christian
- 2.4% Other religion
- 35.7% No religion

^{*1 -} the numbers of jobs and staff vary due to some people having more than one employment and / or job vacancies

^{*2 - %} as a proportion of the organisation as a whole

^{*3 -} totals may not add due to rounding

Middlesbrough Council | Annual Workforce Monitoring Report 2015 / 2016 | Wellbeing, Care and Learning Outcome 5: Safeguarding & Children's **Outcome 4: Learning & Skills Outcome 6: Social Care** Care - Alison Brown **Andrea Williams Erik Scollay** % *2 % *2 % *2 No No No Jobs *1 198 5.6 Jobs *1 9.5 Jobs *1 337 391 11.0 Jobs and people Staff *1 5.9 Staff *1 10.2 195 336 Staff *1 386 11.7 FTE 168 6.7 FTE 307 12.3 332 13.3 FTE **Starters** 28 6.0 56 12.0 53 Starters **Starters** 11.4 42 9.4 57 12.8 37 8.3 Leavers Leavers Leavers FTE FTE FTE Outcome Area FTE (orange) Outcome Area FTE (orange) Outcome Area FTE (orange) compared to other Areas compared to other Areas compared to other Areas Permanent 75% 93% Permanent Permanent 94% Fixed term 6% Fixed term 24% 6% Contracts Fixed term 1% 1% Casual Casual Casual 0% Average FTE salary: Average FTE salary: Average FTE salary: 24.648 25,656 27,303 **Female** Male **Female** Male **Female** Male 22% 15% 18% 82% **Equality assessment** 9% are under 25 and 17% over 55 3% are under 25 and 19% over 55 12% are under 25 and 18% over 55 1% stated a disability 2% stated a disability 5% stated a disability [insufficient data on caring] [insufficient data on caring] [insufficient data on caring] Religious beliefs *3: • Religious beliefs *3: • Religious beliefs *3: • 50.7% Christian 72.9% Christian • 56.7% Christian 6.8% Other religion • 7.8% Other religion • 6.7% Other religion 42.5% No religion • 19.3% No religion 36.7% No religion *1 - the numbers of jobs and staff vary due to some people having more than one employment and / or job vacancies

^{*2 - %} as a proportion of the organisation as a whole

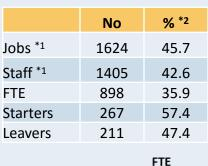
^{*3 -} totals may not add due to rounding

Jobs and people Contracts **Equality assessment**

Outcome 7: Environment, Property & Commercial Services – Tom Punton

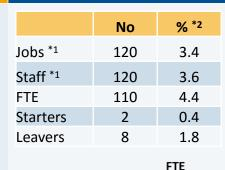
Outcome 8: Finance & Investment

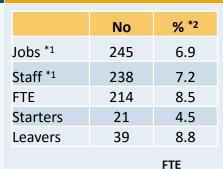
Outcome 9: Organisation & Governance



Outcome Area FTE (orange)

Casual







Permanent 96% Fixed term 3%

Permanent 95% Fixed term 5% Casual 0%

Outcome Area FTE (orange)

compared to other Areas



2%



Casual

Outcome Area FTE (orange)

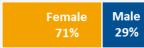
compared to other Areas

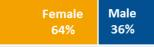
Average FTE salary: **29,035**

1%

Average FTE salary: **26,365**

Female	Male
66%	34%





- 4% are under 25 and 23% over 55
- 3% stated a disability
- 28% have a caring responsibility
- Religious beliefs *3:
 - 64.8% Christian
 - 6.5% Other religion
 - 28.7% No religion

- 2% are under 25 and 16% over 55
- 2% stated a disability
- [insufficient data on caring]
- Religious beliefs *3:
 - 76.6% Christian
 - 2.1% Other religion
 - 21.3% No religion

- 4% are under 25 and 14% over 55
- 6% stated a disability
- [insufficient data on caring]
- Religious beliefs *3:
 - 65.6% Christian
 - 1.6% Other religion
 - 32.8% No religion

^{*1 -} the numbers of jobs and staff vary due to some people having more than one employment and / or job vacancies

^{*2 - %} as a proportion of the organisation as a whole

^{*3 -} totals may not add due to rounding